
SMPS Molded Radial MLC Capacitors

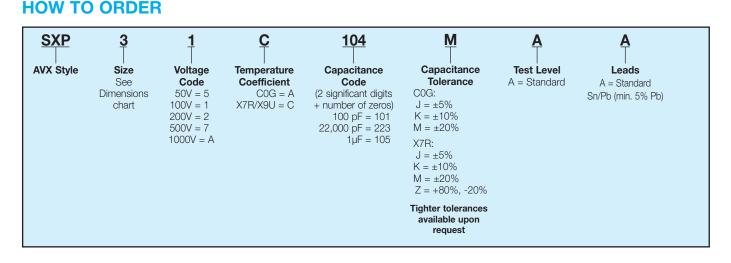
SXP Style for High Temperature Applications up to 200°C



SXP-style, encapsulated radial leaded MLC capacitors are ideally suited for high temperature applications up to 200°C. This product is intended for downhole oil exploration, including logging while drilling, geophysical probes, as well as space, aerospace and hybrid automotive applications. This product supplements the SMX family of capacitors and offers mechanical protection to the ceramic element in extreme harsh environment. The high temperature solder utilized in the construction of SXPstyle parts assures reliable operation in high temperature and rugged environments. The SXP-style capacitors are ideally suited for applications as DC filters in high power, high frequency motor drives, high pulsed-current circuitry, as well as standard electronic equipment designed for high temperature applications.

SXP-style, switch mode power supply capacitors are characterized with excellent performance. The main benefits of SXP product include:

- Low ESR, low ESL
- Low DC leakage
- Excellent high frequency performance



ELECTRICAL SPECIFICATIONS

Temperature Coefficient

COG: A Temperature Coefficient X7R/X9U: C Temperature Coefficient

0 ±30 ppm/°C, -55° to +200°C ±15%, -55°C to +125°C +15% - 56%, -55°C to +200°C

Capacitance Test (MIL-STD-202 Method 305) 25°C, 1.0±0.2 Vrms (open circuit voltage) at 1KHz

Dissipation Factor 25°C

COG: 0.15% Max @ 25°C, 1.0 \pm 0.2 Vrms (open circuit voltage) at 1KHz X7R/X9U: 2.5% Max @ 25°C, 1.0 \pm 0.2 Vrms (open circuit voltage) at 1KHz

Insulation Resistance 25°C (MIL-STD-202 Method 302) 100K M Ω or 1000 M Ω - μ F, whichever is less.

Insulation Resistance 125°C (MIL-STD-202 Method 302) 10K M Ω or 100 M Ω - μ F, whichever is less.

Insulation Resistance 200°C (MIL-STD-202 Method 302) 100 M Ω or 1 M Ω - μ F, whichever is less.

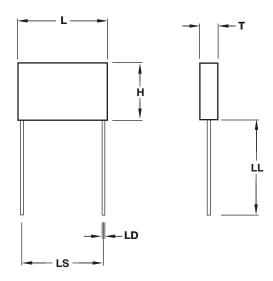
Dielectric Withstanding Voltage 25°C (Flash Test) 250% rated voltage for 5 seconds with 50 mA max charging current. (150% for 500 VDC and 1000 VDC)

SMPS Molded Radial MLC Capacitors



SXP Style for High Temperature Applications up to 200°C

STYLE



DIMENSIONS

millimeters (inches)

AVX Style	Length (L) ±0.25 (±0.010)	Height (H) ±0.25 (±0.010)	Thickness (T) ±0.25 (±0.010)	Lead Spacing ±0.76 (±0.030)	LD ±0.05 (±0.002)
SXP1	8.9 (0.350)	8.9 (0.350)	5.08 (0.200)	5.08 (0.200)	0.51 (0.020)
SXP2	11.4 (0.450)	11.4 (0.450	5.08 (0.200)	5.08 (0.200)	0.51 (0.020)
SXP3	12.7 (0.500)	12.7 (0.500)	5.08 (0.200)	10.2 (0.402)	0.64 (0.025)
SXP4	22.4 (0.880)	16.3 (0.641)	5.84 (0.230)	19.8 (0.780)	0.81 (0.032)

CAPACITANCE RANGE

C0G

Style	50V	100V	200V	500V	1000V
SXP1 (MIN)	1000pF	1000pF	1000pF	100pF	100pF
(MAX)	.047µF	.027µF	8200pF	4700pF	2200pF
SXP2 (MIN)	.01µF	1000pF	1000pF	100pF	100pF
(MAX)	.10µF	.056µF	.018µF	8200pF	4700pF
SXP3 (MIN)	.01µF	1000pF	1000pF	1000pF	1000pF
(MAX)	.15µF	.068µF	.022µF	.012µF	6800pF
SXP4 (MIN)	.01µF	.01µF	1000pF	1000pF	1000pF
(MAX)	.39µF	.22µF	.068µF	.033µF	.018µF

X7R

Style	50V	100V	200V	500V	1000V
SXP1 (MIN)	.1µF	.01µF	.01µF	.01µF	.01µF
(MAX)	1.2µF	.68µF	.27µF	.12µF	.033µF
SXP2 (MIN)	.1µF	.1µF	.01µF	.01µF	.01µF
(MAX)	2.2µF	1.2µF	.56µF	.22µF	.068µF
SXP3 (MIN)	.01µF	.1µF	.01µF	.01µF	.01µF
(MAX)	3.3µF	1.8µF	.82µF	.33µF	.10µF
SXP4 (MIN)	1µF	.1µF	.1µF	.01µF	.01µF
(MAX)	10µF	5.6µF	2.2µF	1.0µF	.27µF